enclave by cachet

THE RIDGEWOOD COLLECTION



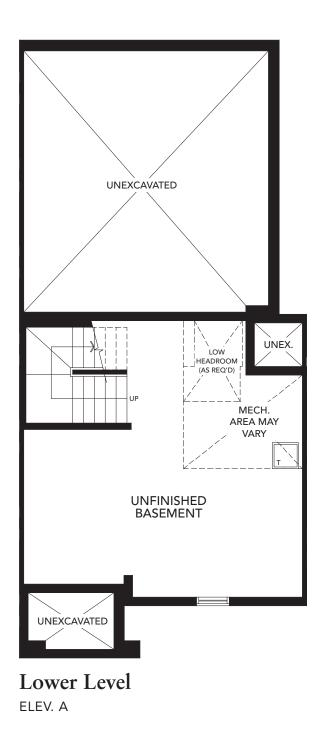
ELEVATION A

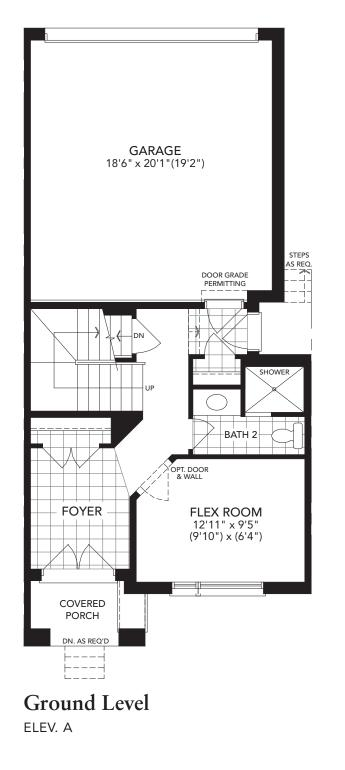
Dover

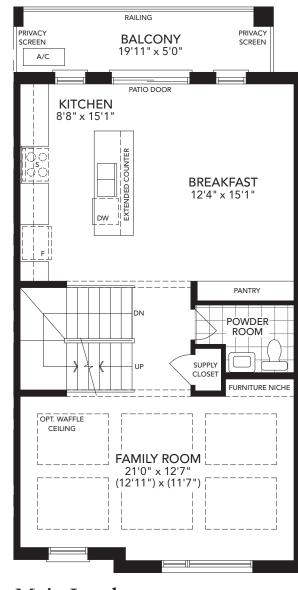
Rear-Lane Townhome 3 BEDROOMS | 3.5 BATHROOMS ELEVATION A | 2,140 SQ.FT.



The Dover THE RIDGEWOOD COLLECTION





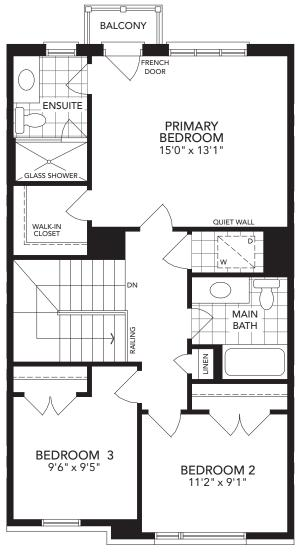


Main Level ELEV. A



Dimensions, square footages, specifications, layouts, window sizes, and materials are approximate only, may vary, and are subject to change as provided in the Agreement of Purchase & Sale. All representative square footages include applicable finished lower level and open to below and above areas. Plans may be reversed. Illustrations and renderings are artist's concept. Number of steps and railings provided may vary due to grade. E.&O.E. Apr 2025. RL-01.

Rear-Lane Townhome 3 BEDROOMS | 3.5 BATHROOMS | 2,140 SQ.FT.



Upper Level ELEV. A

