

## The Cascade

33' Detached Homes



ELEVATION A - 1,556 SQ. FT.



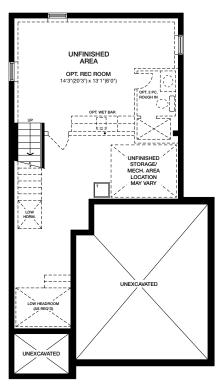
ELEVATION B - 1,569 SQ. FT.



## ELEVATION C - 1,602 SQ. FT.



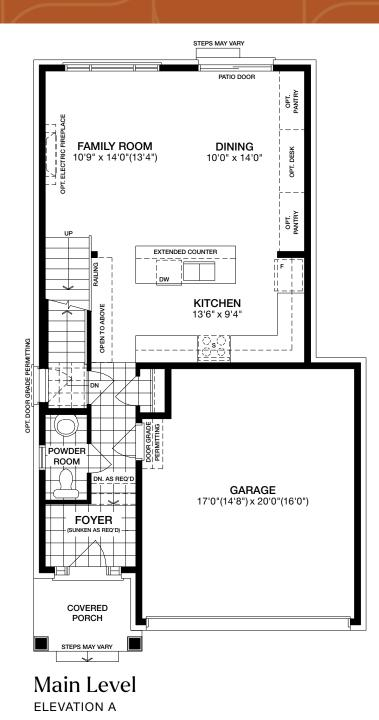
## The Cascade



Lower Level ELEVATION A & B



Partial Lower Level ELEVATION C

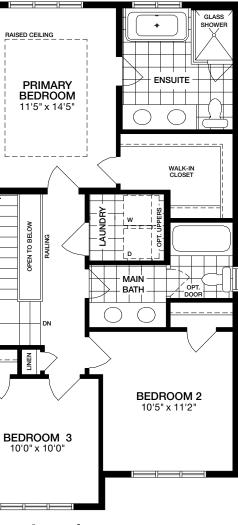




ELEVATION A: 1,556 SQ. FT. | ELEVATION B: 1,569 SQ. FT. | ELEVATION C: 1,602 SQ. FT. OPTIONAL REC ROOM: 358 SQ. FT.

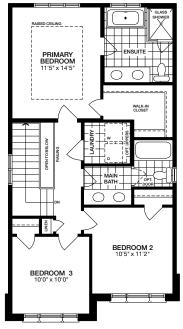
Dimensions, specifications, layouts and materials are approximate only, may vary, and are subject to change as provided in the Agreement of Purchase & Sale. The floor plans and elevations shown are pre-construction plans and may be revised or improved as necessitated by architectural control and the construction process. All representative square footage include applicable finished lower level and open to below and above areas. Actual usable floor space may vary from the stated floor area. Square footage varies according to architectural style. Plans may be reversed. Number of steps may vary and are subject to final grading and municipal approval. Illustrations are artist's concept. E.&O.E. 05/25. HD-3301

## 33' Detached Homes



Upper Level

RAISED CEILING



Upper Level ELEVATION B



Upper Level ELEVATION C

